

Item 1

Receive a staff presentation and hold discussion regarding the San Marcos Police Department use of cite and release.



Ordinance Timeline

- Approved on April 7, 2020
- Effective on May 31, 2020
- Chiefs Advisory Panel on August 19, 2020
- Progress update to City Council in three months



2020 is an Odd Year

- Year to date comparisons January 1 to August 10
 - 2018 48,447 Calls for Service 10,616 Traffic Stops
 - 2019 48,670 Calls for Service 10,113 Traffic Stops
 - 2020 40,566 Calls for Service 4,849 Traffic Stops
- 23% Drop in Index Offenses from 2019
 - Murder, Rape, Robbery, Assault, Burglary, Larceny (Theft),
 Motor Vehicle Theft, Arson



Street Diversions

- **2020 Q1** (January 1 March 31)
 - -153
- **2020 Q2** (April 1 June 30)
 - 13
- 2020 Q3 Partial (July 1 September 9)
 - _ 17



Cite and Release History

- 2017 11
- 2018 22
- 2019 30
- **2020 51** (as of September 8)

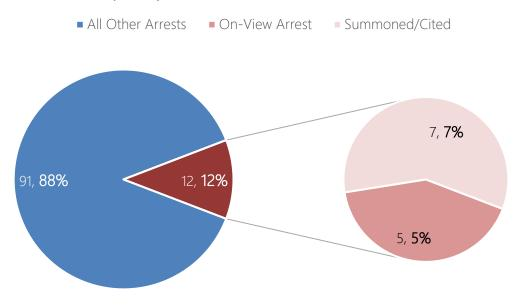


Cite and Release Offenses

- Theft of Service less than \$375
- Theft of Property less than \$375
- Criminal Mischief less than \$375
- Graffiti less than \$375
- Possession of Marijuana less than 4 ounces
- All Class C Misdemeanors (Excl PI, Assault or Family Violence)
- Driving While License Invalid



Chart1: Frequency and Outcome of Cite and Release Incidents





- Total Applicable Offenses Cited 12
 - Criminal Mischief 4
 - Driving While License Invalid 3
 - Theft -2
 - Possession of Marijuana 1
 - Fighting 1
 - DUI 1



Chart2: Age Range and Race
CITE VS ARREST

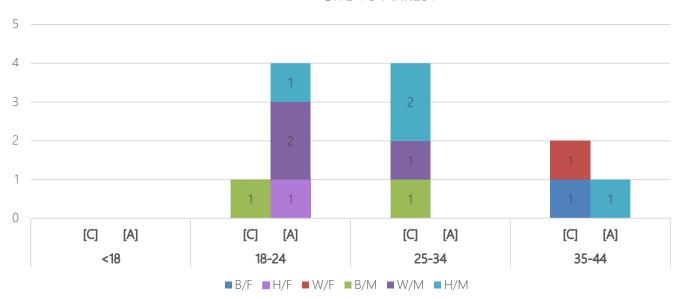




Chart3: Reason for Contact

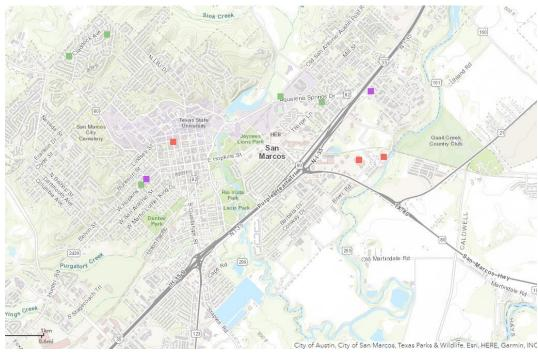




	Arrest Reason				
Contact Reason	Arrest Warrant	Juvenile	No Hays County Connection	Other Non-Citable Offenses	
Community Initiated (CFS)	0	0	1		3
Moving Traffic Violation	0	0	0		0
Suspicious Circumstances	0	0	0		0
Vehicle Traffic Violation	0	0	0		0
Violation of Law	0	0	1		0
Grand Total	0	0	2		3



Now Online!!!





Discussion